VANDENBERG VILLAGE COMMUNITY SERVICES DISTRICT

3745 Constellation Road • Vandenberg Village • Lompoc, CA 93436 Telephone: (805) 733-2475 • Fax: (805) 733-2109



"Pride in Community Service" http://vvcsd.org info@vvcsd.org

REGULAR MEETING

Tuesday, November 1, 2022

7:00 p.m.

AGENDA

Pursuant to AB 361, Directors may participate via teleconference. The public may only participate via teleconference. The meeting room will not be open.

To access the meeting via telephone please dial: 1-669-900-9128 and/or via the Web at: <u>http://join.zoom.us</u>

Meeting ID: 837 8471 3866 Password: 429538

1. CALL TO ORDER AND PLEDGE OF ALLEGIANCE

- 2. ROLL CALL: Directors Brooks, Bumpass, Gonzales, Redmon, and Stassi
- 3. ADDITIONS AND DELETIONS TO AGENDA
- 4. PUBLIC FORUM

The Board will invite public comment on each action item as it is considered during the meeting.

At this time members of the public wishing to address the Board on other matters that are within the jurisdiction of the District may do so when recognized by the President. Please begin by stating your name and place of residence.

- 5. OPERATIONS REPORT
- 6. ADMINISTRATION REPORT

7. CONSENT CALENDAR

- A. Minutes of the Regular Meeting on October 4, 2022...... page 1
- B. Treasurer Report
 - (1) Monthly Financials page 7
 - (2) Disbursements through October 31, 2022..... page 19
- C. Remote Teleconference Meetings: Find that (1) the Board has reconsidered the circumstances of the State of Emergency proclaimed by the Governor due to the threat of COVID-19, (2) the State of Emergency continues to directly impact the ability of its members to meet safely in person, and (3) state or local officials continue to impose or recommend measures to promote social distancing. Continue conducting Board meetings by remote teleconference as allowed by Assembly Bill (AB) 361.

8. ACTION ITEMS

- A. **Annual Audit:** Consider accepting the FY 2021-22 annual audit report from Moss, Levy & Hartzheim, LLP...... page 25

9. REPORTS

- A. Committees
- B. District Representatives to External Agencies
- C. Board President
- D. General Manager
- 10. INFORMATIONAL CORRESPONDENCE

A. US Drought Monitor: California, October 25, 2022 page 31

- B. Letter dated October 21, 2022 to California Department of Water Resources Sustainable Groundwater Management Grant Program page 33
- 11. DIRECTORS FORUM: Any member of the Board may address the Board on any subject within the jurisdiction of the District.

12. ADJOURN

NOTICE: The Board of Directors of the Vandenberg Village Community Services District will meet at the District Office Conference Room, 3745 Constellation Road, Vandenberg Village, in compliance with §54954.2 of the Government Code of the State of California.

If you need reasonable accommodations due to a disability, please contact the Board Secretary 24 hours prior to the meeting at (805) 733-2475.

Please silence cell phones during the meeting, as a courtesy to others.

Board package is available at the Vandenberg Village Public Library and on the District's website at <u>http://www.vvcsd.org</u>.

VANDENBERG VILLAGE Community Services District

3745 Constellation Road • Vandenberg Village • Lompoc, CA 93436 Telephone: (805) 733-2475 • Fax: (805) 733-2109



"Pride in Community Service" http://vvcsd.org info@vvcsd.org

MINUTES Regular Meeting

October 4, 2022

1. CALL TO ORDER AND PLEDGE OF ALLEGIANCE

The meeting was called to order at 7:00 p.m. by President Brooks who led the Pledge of Allegiance.

2. ROLL CALL: Directors Brooks, Redmon, and Stassi were present. Directors Bumpass and Gonzales participated via Zoom video conference.

OTHERS PRESENT

General Manager Joe Barget and Director-elect Steve Heuring were present. Administrative Services (AS) Manager Cynthia Allen, Board Secretary Stephanie Garner, and Patrick Kennedy participated via Zoom video conference.

3. ADDITIONS AND DELETIONS TO THE AGENDA

General Manager Barget asked President Brooks to add the Directors Forum to the agenda.

4. PUBLIC FORUM

President Brooks invited public comments and there were none.

5. OPERATIONS REPORT

O&M Manager Garner and the field crew were working at Lift Station 1 so General Manager Barget gave a brief report. Early that morning an equipment failure at Lift Station #1 resulted in a Category 3 sanitary sewer overflow (SSO). The field crew constructed a makeshift earth berm to contain the spill and prevent it from reaching nearby Davis Creek. General Manager Barget and O&M Manger Garner met with Dong Chon and Julie Moore from the Lompoc Regional Wastewater Reclamation Plant to discuss Time Schedule Order (TSO) R3-2022-0005 they received from the Central Coast Regional Water Quality Control Board this year. The TSO requires VVCSD to perform five quarterly tests of treated water within our distribution system for boron, sulfates, and hexavalent chromium.

The field crew, working under Santa Barbara County Flood Control's FY 2022-23 Annual Routine Maintenance Plan, will be removing silt and vegetation from Davis Creek from October 6-14.

The District received 2.37 inches of rain in September.

O&M Manager Garner made a brief appearance to update to the Board on Lift Station 1. He believes a severe hammer caused a coupling to separate, creating a leak inside the wet well. Speed's in Santa Maria will be on location all night to pump the wet well. Approximately 200 gallons of sewage spilled.

6. ADMINISTRATION REPORT

AS Manager Allen reported staff amended the District's contract with Miller Landscaping to include haul-away service for Lot 54. Chuck Klein will continue maintenance and create piles for Miller Landscaping to haul away every Thursday beginning this week.

AS Manager Allen met with Director-elect Heuring last week and reviewed the District's Emergency Response Plan, the current budget, and the fiscal year 2021 audit. He was given copies of the Code of Ordinances and the Employee Handbook.

To conclude her report, AS Manager Allen is working on the District's application to renew the Special District Leadership Foundation District Transparency Certificate of Excellence. However, the application cannot be completed until all Directors complete Ethics and Sexual Harassment Prevention Training as required by law. If any Directors are unsure of their

compliance, contact Stephanie and she can give you the information. Both classes are available as self-paced online courses.

7. CONSENT CALENDAR

- A. Minutes from the Regular Meeting on September 6, 2022
- B. Treasurer Report
 - 1) Financial Statements
 - 2) Disbursements through September 30, 2022
 - 3) Public Official Reimbursement Report
- C. Remote Teleconference Meetings

Motion by Director Stassi, seconded by Director Redmon to accept the consent calendar as presented.

Roll Call:

Ayes: Directors Brooks, Bumpass, Gonzales, Redmon, and Stassi Noes: None

- Abstain: None
- Absent: None
- 8. ACTION ITEMS
 - A. Sustainable Ground Water Management Act (SGMA)

Motion by Director Brooks, seconded by Director Bumpass to approve the draft multiparty consulting agreement with GSI Water Solutions, Inc., for SGMA related services and authorize the Board President to sign it, provided there are no changes.

Roll Call:

Ayes: Directors Brooks, Bumpass, Gonzales, Redmon, and Stassi

Noes: None

Abstain: None Absent: None

B. Iron & Manganese Filter

General Manager Barget introduced Patrick Kennedy, President of Pureflow Filtration, who reviewed the history and operation of the filter. Mr. Kennedy believes this pilot study could help the District reduce chemical expenses, eliminate unnecessary equipment, and simplify operations.

Motion by Director Gonzales, seconded by Director Redmon to accept a \$6,500 quote from Pureflow Filtration Division to perform a pilot study on the iron & manganese filter and authorize the General Manager to sign it.

Roll Call:

Ayes: Directors Brooks, Bumpass, Gonzales, Redmon, and Stassi Noes: None

Abstain: None Absent: None

C. Capital Improvement Plan

There was a lot of discussion among the Directors about the appropriate timespan for the plan, 10 versus 20 years. Director Redmon suggested considering the following for the plan: replacing (rather than rehabilitating) old pumps with newer energy-efficient pumps, security enhancements, electric vehicle charging stations, solar energy, and replacing roofs and heating, ventilation, and air conditioning (HVAC) systems in the office and shop. All the Directors appreciated the work and effort that went into the plan.

Motion by Director Stassi, seconded by Director Redmon to refer the plan to the Water/Wastewater Committee for their review and recommendation to the board.

Roll Call:

Ayes:Directors Brooks, Bumpass, Gonzales, Redmon, and
StassiNoes:NoneAbstain:NoneAbsent:None

9. REPORTS

A. Committees

There were no committee meetings.

B. District Representatives to External Agencies

Nothing to report.

C. President

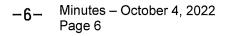
President Brooks said he participated in the environmental and safety briefing at the Floradale Sewer Relocation Project with staff and field crew. He believes if any of the Directors would like to go to the project, they would be able to also have a safety briefing. Lastly, he wanted the Directors to think about electing officers for the next year.

D. General Manager

General Manager Barget received two important draft documents for review: the Municipal Services Review (MSR) from the Santa Barbara County Local Agency Formation Commission (LAFCO) and a biological resources assessment from Althouse and Meade. He will be taking a vacation from October 12-17.

10. INFORMATIONAL CORRESPONDENCE

US Drought Monitor: California, September 27, 2022



11. DIRECTORS FORUM

Director Redmon attended three virtual ACWA Continuing Legal Education Workshops in September.

12. CLOSED SESSION

The Board convened in a closed session at 8:35 p.m. to discuss employee compensation and the General Manager's working relationship with the Board.

13. OPEN SESSION

The Board reconvened for an open session at 9:16 p.m. Board President Brooks announced that no action was taken during the closed session.

14. ADJOURN

President Brooks declared the meeting adjourned at 9:17 p.m.

Attest:

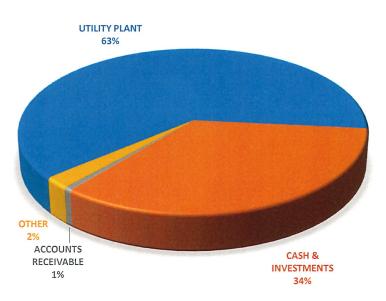
Signed:

Stephanie Garner Secretary, Board of Directors Christopher Brooks President, Board of Directors

VANDENBERG VILLAGE COMMUNITY SERVICES DISTRICT Combined Balance Sheet As of September 30, 2022

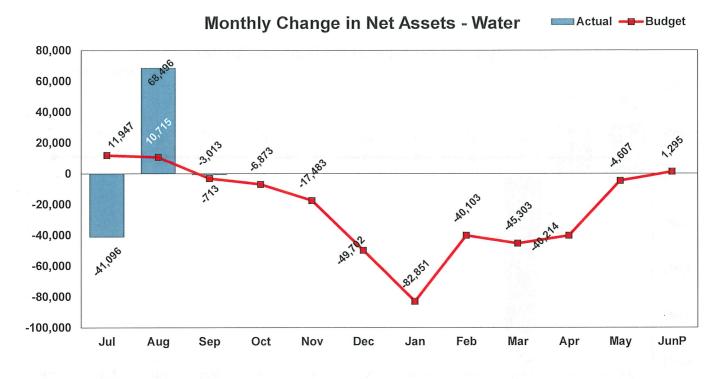
	2023 FYTD	FYE 2022	CHANGE
ASSETS			
UTILITY PLANT	\$22,463,156	\$22,655,112	(\$191,956)
CASH & INVESTMENTS	12,273,087	12,174,904	98,183
ACCOUNTS RECEIVABLE	305,970	289,891	16,079
OTHER _	787,855	801,192	(13,337)
TOTAL ASSETS	\$35,830,068	\$35,921,099	(\$91,031)
DEFERRED OUTFLOWS OF RESOURCES-PENSIONS	\$372,363	\$372,363	\$0
TOTAL ASSETS & DEFERRED OUTFLOWS	\$36,202,431	\$36,293,462	(\$91,031)
LIABILITIES CURRENT LIABILITIES UNEARNED REVENUE LONG TERM DEBT- LRWRP UPGRADE PROJEC1 NET PENSION LIABILITY	\$483,147 139,296 4,835,758 766,227	\$577,457 139,296 4,835,758 766,227	(\$94,310) 0 0 0
TOTAL LIABILITIES	\$6,224,428	\$6,318,738	(\$94,310)
DEFERRED INFLOWS OF RESOURCES-PENSIONS	\$708,479	\$708,479	\$0
EQUITY			
CONTRIBUTED CAPITAL	\$5,864,022	\$5,913,072	(\$49,050)
EQUITY	23,402,224	22,496,604	905,620
CURRENT EARNINGS	3,278	856,569	(853,291)
TOTAL EQUITY	\$29,269,524	\$29,266,245	\$3,279
TOTAL LIABILITIES, DEFERRED INFLOWS & EQUITY	\$36,202,431	\$36,293,462	(\$91,031)

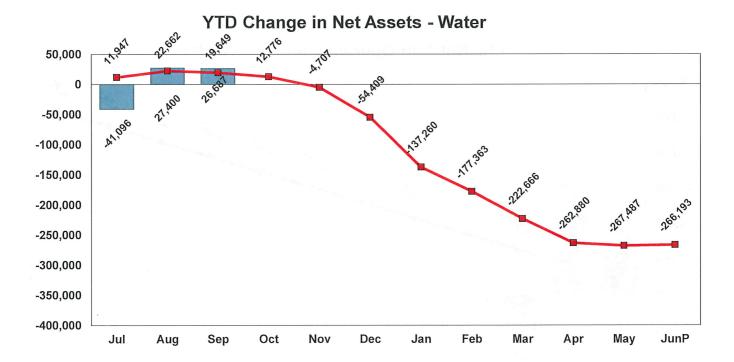
ASSETS



-7-

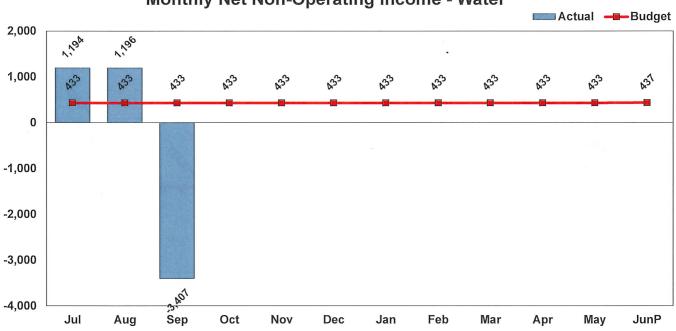
Change in Net Assets Vandenberg Village Community Services District July 1, 2022 to June 30, 2023





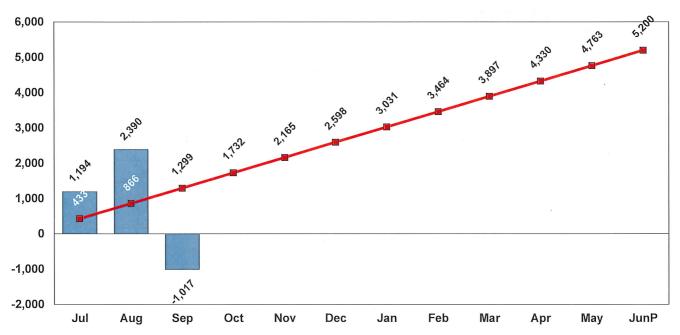
-9-

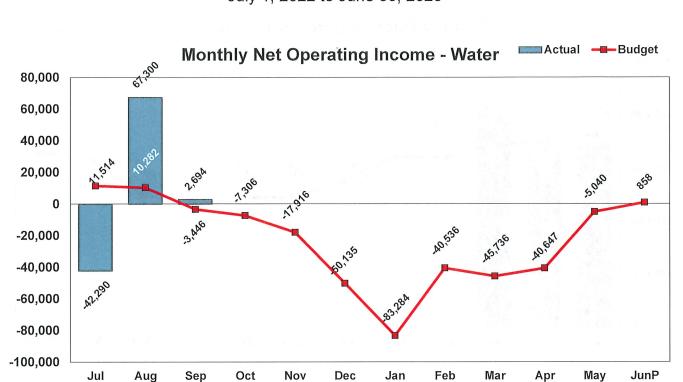
Non-Operating Income Vandenberg Village Community Services District July 1, 2022 to June 30, 2023

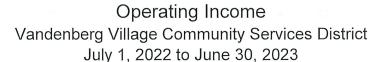


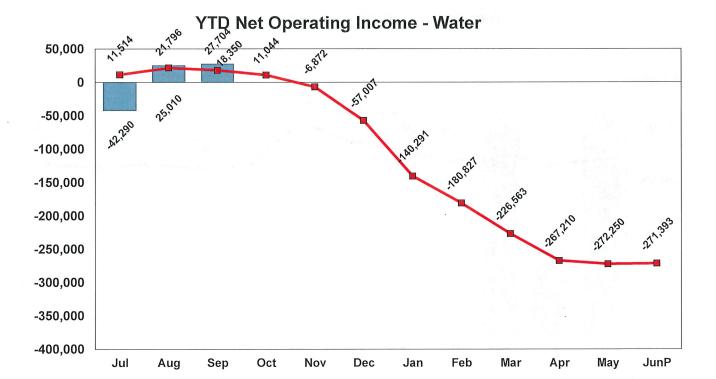
Monthly Net Non-Operating Income - Water



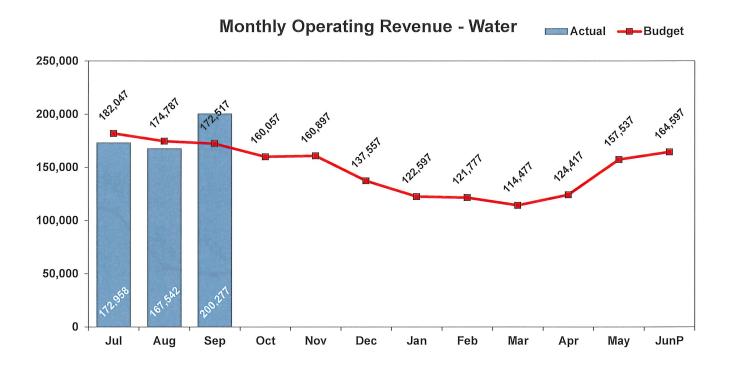




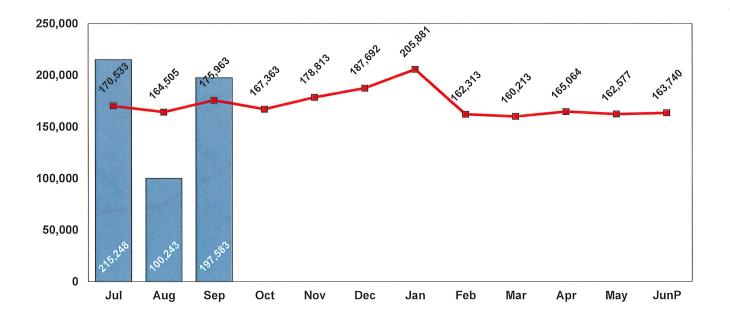




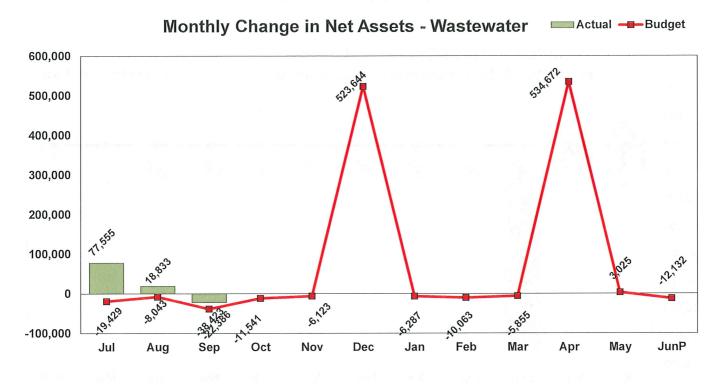
Operating Revenue and Expenses Vandenberg Village Community Services District July 1, 2022 to June 30, 2023



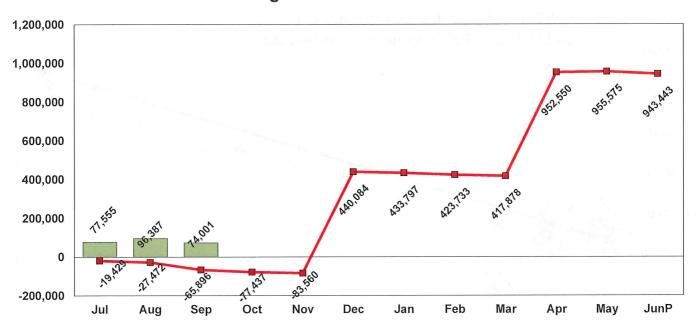
Monthly Operating Expense - Water



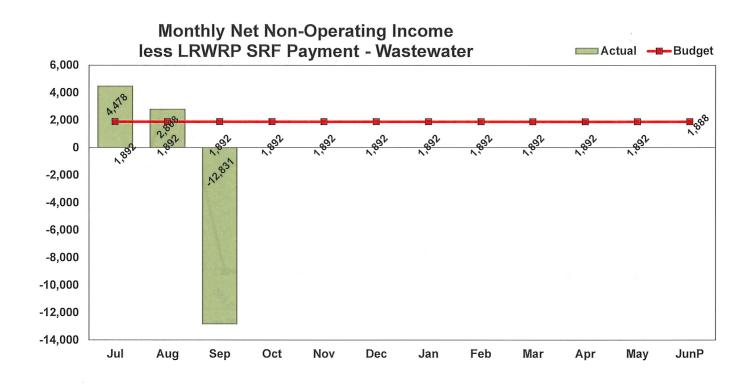
Change in Net Assets Vandenberg Village Community Services District July 1, 2022 to June 30, 2023

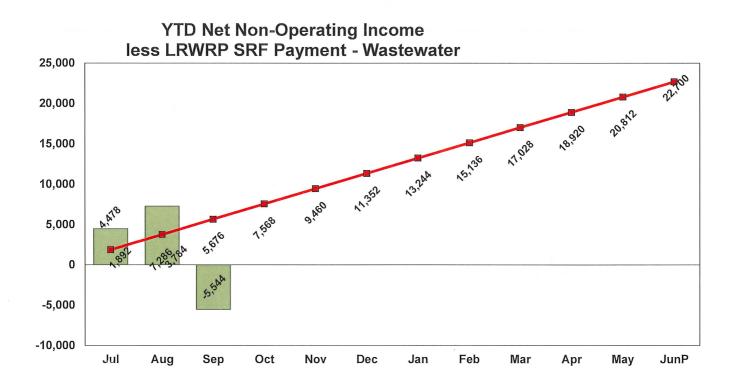


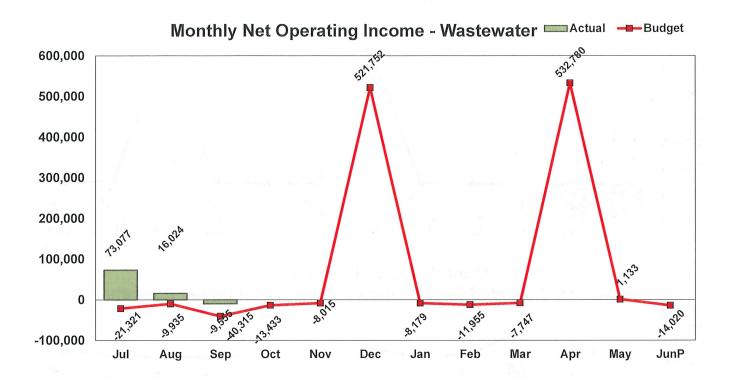
YTD Change in Net Assets - Wastewater



Non-Operating Income Vandenberg Village Community Services District July 1, 2022 to June 30, 2023

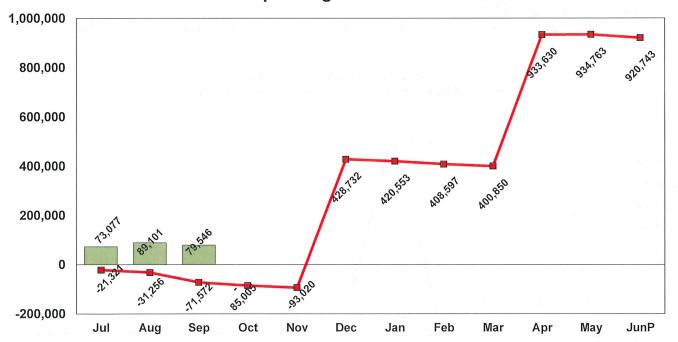




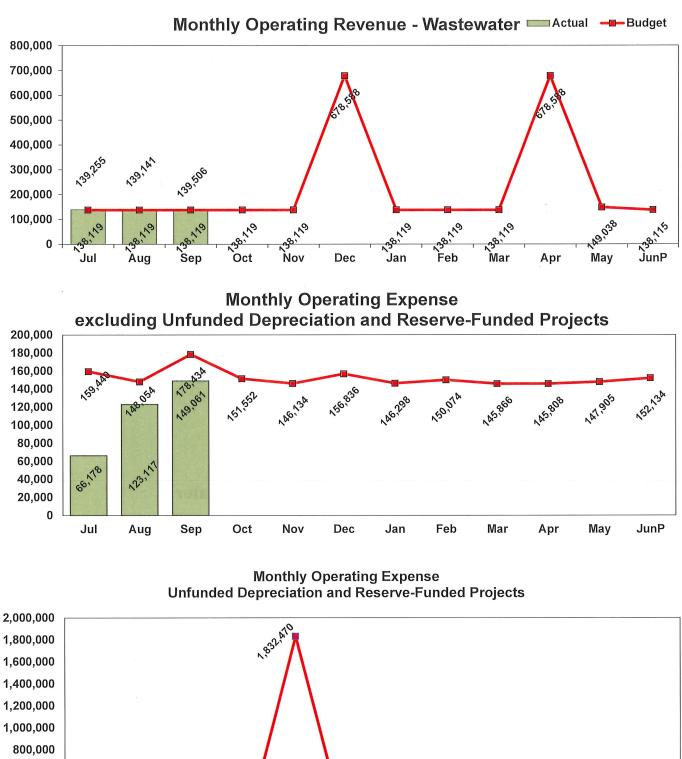



Operating Income Vandenberg Village Community Services District July 1, 2022 to June 30, 2023

YTD Net Operating Income - Wastewater



Operating Revenue and Expenses Vandenberg Village Community Services District July 1, 2022 to June 30, 2023





Dec

Feb

Jan

Mar

Apr

May

JunP

Jul

Aug

Sep

Oct

Nov

Statement of Cash Flow Vandenberg Village Community Services District For the Period from July 1, 2022 to September 30, 2022

CASH FLOWS FROM OPERATING ACTIVITIES Cash received from customers and users Cash payments for goods and services Cash payments to employees	Water Fund WW Fund \$ 509,308 \$ 413,427 (320,628) (241,144) (166,688) (83,899)
Net Cash Provided by Operating Activities	\$ 110,375
CASH FLOWS FROM CAPITAL & RELATED FINANCING ACTIVITIES Purchase of capital assets	(4,195) (19,439)
Net Cash Used - Capital & Related Financing Activities	(23,634)
CASH FLOWS FROM INVESTING ACTIVITIES Investment income Net Cash Provided by Investing Activities	<u> </u>
Net Increase (Decrease) in Cash & Cash Equivalents	98,183
Cash and cash equivalents, beginning of year Cash and cash equivalents, year-to-date	<u>12,174,905</u> \$ 12,273,087
Reconciliation to the Statement of Net Assets: Cash on hand Cash and short term investments	400 \$ 400 2,864,342 9,408,345 <u>12,272,687</u> <u>\$ 12,273,087</u>
Reconciliation of Operating Income to Net Cash Provided by Operating Activities Operating Income	\$ 27,704 \$ (17,865)
Adjustments to reconcile operating income to net cash provided by operating activities Depreciation Change in operating assets and liabilities: (Increase) decrease in accounts receivable (Increase) decrease in prepaid items	\$ 52,347 \$ 161,566 (27,930) (4,473) 12,957 380
Increase (decrease) in accounts payable Increase (decrease) in accrued payroll Increase (decrease) in customer deposits Increase (decrease) in compensated absences	10,391 (41,001) (18,488) (10,222) (3,539) (31,451) -
Net Cash Provided by Operating Activities	\$ 21,991 \$ 88,384 \$ 110,375

VANDENBERG VILLAGE COMMUNITY SERVICES DISTRICT

Disbursement #_	11-22	From <u>10/1/2022</u> To <u>10/31/2022</u>
		g Date <u>11/1/2022</u> Item: 7B.2
Accounts Payable Amount	\$88,022.10	
Check Numbers	28474-28528	Void Checks 28299
Electronic Vendor Payment Amount	\$34,153.26	
Confirmation Numbers	180162, 367276, 798161	
A/P Hand Check Amount		
Check Numbers		
Payroll Amount	\$85,921.60	
Check Numbers	electronically transferred	
Wire Transfers _		
Wire Numbers		
Disbursements/Investments		
A/P Checks	88,022.10	
Electronic Vendor Payments	34,153.26	
A/P Hand Checks	0.00	
Payroll	85,921.60	
Investments	0.00	
TOTAL	\$208,096.96	

-19-

REPORT.: Oct 27 22 Thursday RUN....: Oct 27 22 Time: 10:12 Run By.: PATTY LECAVALIER

VANDENBERG VILLAGE CSD Cash Disbursement Detail Re

PAGE: 001 ID #: PY-DP CTL.: VAN

):12		C	lash	Disbu	semer	nt Deta:	il Rep	port		
	Check	Listing	for	10-22	thru	10-22	Bank	Account.:	: 13100	

Check Number	Check Date	Vendor Number	Name	Net Amount	Invoice #	Description
028299	10/13/22	ALL08	ALLIED FENCE COMPANY	-6815.00	2923u	Ck# 028299 Reversed
028474	10/13/22	ALL08	ALLIED FENCE COMPANY	6815.00	2923y	Ck# 028474->028299 Replacement
028475	10/13/22	/S001	GARRETT SABIN	150.00	C21005	RETROFIT REIMB-CLOTHES WASHER
028476	10/13/22	ACW03	ACWA JOINT POWERS INSURAN	11035.90	0693797	GROUP MEDICAL, DENTAL, VISION, LIFE, EAP 11/22
028477	10/13/22	AMA01	AMAZON CAPITAL SERVICES	274.39	WYKJ-NG34	COFFEE SUPPLIES; TELEPHONE HEADSET; CALENDAR/PLANNER
028478	10/13/22	AME02	AMERICAN INDUSTRIAL SUPPL	43.83	86276	RESTRAINING BRACKET FOR LS#1 FORCE MAIN
028479	10/13/22	APP01	APPLIED TECHNOLOGY GROUP,	120.00	25272	SCADA RADIO REPAIRS
028480	10/13/22	ARA01	ARAMARK UNIFORM SERV.INC.	172.47	20113957	SHOP TOWELS 10/6/22
028481	10/13/22	CLS01	CLINICAL LABS OF SAN	400.00	990455	BACTERIA, IRON, MANGANESE, PHYSICAL, 123TCP TESTS 8/22
028482	10/13/22	COV01	COVERALL MOUNTAIN & PACIF	391.00	553185596	JANITORIAL SERVICE 10/22
028483	10/13/22	HOM02	HOME DEPOT	363.11	10020922	INSTALL-CHEM SAFETY SHOWER; POLY; RELOCATE EYEWASH
028484	10/13/22	HPS01	HPS WEST, INC.	158.82	1201	CABLES FOR METER READING TABLET & LAPTOP
028485	10/13/22	JPI02	ACWA/JPIA	3387.18	C21013	WORKERS' COMP PREMIUM 7/22-9/22
028486	10/13/22	LOM01	CITY OF LOMPOC, FINANCE	261.99 37.31	9906 872547	LANDFILL CHARGES 9/22 LANDFILL CHARGES 8/22
			Check Total	299.30		
028487	10/13/22	MIL01	MILLER LANDSCAPING AND MA	175.00	61891	OFFICE YARD MAINTENANCE 9/22
028488	10/13/22	NAT01	NATIONAL GROUP TRUST	844.44	23941122	LONG-TERM DISABILITY 11/22
028489	10/13/22	PIT03	PITNEY BOWES	934.71	01340922	POSTAGE FOR BILLS 9/22
028490	10/13/22	QUI03	QUINN COMPANY	723.94	22990601	RENT CHIPPER FOR VEGETATION MANAGEMENT
028491	10/13/22	RAY01	RAY MORGAN COMPANY	401.26	3877856	COPIER-USAGE 10/7/22-11/6/22;TONER FREIGHT
028492	10/13/22	SAN18	SANTA BARBARA COUNTY SDA	300.00	C21012	2023 SECCSDA MEMBERSHIP
028493	10/13/22	STA09	STAPLES CREDIT PLAN	842.93	62001022	OFFICEJET PRINTER, PAPER, TONER
028494	10/13/22	UND01	UNDERGROUND SERVICE ALERT	883.25	920220789	USA TICKETS 9/22
028495	10/13/22	UNI02	UNIVAR SOLUTIONS USA INC.	1249.87	50612753	380 GALS NaHSO3

RUN	: Oct 27 22 : Oct 27 22 : PATTY LEC	Time:	10:12 Cas	sh Disburseme		port Account.: 13100	PAGE: 002 ID #: PY-DP CTL.: VAN
Check Number	Check Date	Vendor Number	Name	Net Amount	Invoice #	Description	
028496	10/13/22	USB02	U.S.BANK CORPORATE PAYMEN	1320.24	32560922	LDG-CSDA;STARLINK;AM PRIME;JACKET;REG-WST	DSCHR-MG
028497	10/13/22	WAS01	WASTE MANAGEMENT CORPORAT	163.65 48.48	542925 542929	TRASH COLLECTION-SHOP 9/22 TRASH COLLECTION-OFFICE 9/22	
			Check Total:	212.13			
028498	10/13/22	WAT04	WATTS REGULATOR CO	3232.50	15699581	BACKFLOW SOFTWARE SUBSCRIPTION 7/23/22-7/2	22/23
028499	10/13/22	WEX01	WEX BANK	1780.53	84324647	306.96 GALS FUEL	
028500	10/13/22	\E002	EBBERT'S REALTY	14.26	000C20901	CUSTOMER REFUND-EBB0071-4209 CONSTELLATION	J RD.
028501	10/13/22	\H002	KUCHENG HU	144.05	000C20901	CUSTOMER REFUND-HU00003-130 MIZAR PL.	
028502	10/13/22	\S017	MATTHEW T. SMOCK	64.11	000C20901	CUSTOMER REFUND-SM00003-244 REGULUS AVE.	
028503	10/13/22	\V003	STEPHANIE VEGA	71.57	000C20901	CUSTOMER REFUND-VEG0011-169 GEMINI AVE.	
028504	10/13/22	\V004	PHILLIP A. VERROCO	174.13	000C20901	CUSTOMER REFUND-VER0012-702 VOYAGER RD.	
028505	10/24/22	SAN18	SANTA BARBARA COUNTY SDA	80.00	C21024	SBCCSDA DINNER MEETING-BARGET, ALLEN	
028506	10/27/22	/B085	TIFFANY BRAMBILA	160.00	C21027	RETROFIT REIMB-1 HE TOILET-168 HERCULES AV	/E.
028507	10/27/22	/M077	BARBARA MANCHESTER	160.00	C21027	RETROFIT REIMB-1 HE TOILET-440 OAKHILL TER	RRACE
028508	10/27/22	ACW04	ACWA	13690.00	C21025	2023 ACWA ANNUAL AGENCY DUES	
028509	10/27/22	ALL01	CYNTHIA ALLEN	161.88	C21025	MILEAGE REIMB-NIPOMO CSD, APWA, SBCCSDA MEET	FINGS-CA
028510	10/27/22	ALT01	ALTHOUSE AND MEADE, INC.	2795.00	13785	NEW WELL SITE-BIOLOGICAL ASSESSMENT, RPT 7/	/22-9/22
028511	10/27/22	ARA01	ARAMARK UNIFORM SERV.INC.	202.15	20123532	CONTINUOUS TOWELS, SHOP TOWELS 10/20/22	
028512	10/27/22	BAN03	BANK OF AMERICA	683.46	28021022	LODGING-SPECIAL DIST.LEADERSHIP ACADEMY-H	EURING
028513	10/27/22	BAN03	BANK OF AMERICA	389.55	54241022	REGISTCYBERSECURITY, APWA EASEMENT-CA; AIF	R FRESHNR
028514	10/27/22	CAL16	CALIF STATE WATER RESOURC	60.00	125471122	TREATMENT 2 RENEWAL-#12547 GARNER	
028515	10/27/22	COM03	COMCAST	343.21	10521022	INTERNET, CABLE, VOICE-OFFICE 10/20/22-11/19	9/22
028516	10/27/22	COR01	CORBIN WILLITS SYSTEM INC	769.14	C210151	SERVICE & ENHANCEMENT FEE 11/22	
028517	10/27/22	CSD01	CALIFORNIA SPECIAL	8186.00	309-2023	2023 CSDA MEMBERSHIP RENEWAL	
028518	10/27/22	FRO01	FRONTIER	114.25	28851022	FRONTIER 733-2109 10/13/22-11/12/22	

-22-

REPORT.: RUN Run By.:	: Oct 27 22 : Oct 27 22 : PATTY LEC	2 Thurso 2 Time: CAVALIER	day 10:12 Ca Check Listing fo	VANDENBERG sh Disburseme or 10-22 thru	VILLAGE CSD nt Detail Re 10-22 Bank	PAGE: 003 ID #: PY-DP Account.: 13100 CTL.: VAN
Check Number	Check Date	Vendor Number	Name	Net Amount		Description
028518	10/27/22		FRONTIER			FRONTIER 733-3615/3975/SCADA 10/13/22-11/12/22
			Check Total	402.98		
028519	10/27/22	HAC01	HACH COMPANY	3000.00	13288242	HACH ANNUAL SUPPORT CONTRACT 10/16/22-10/15/23
028520	10/27/22	IC001	ICONIX WATERWORKS INC.	867.08	216047905	COUPLERS
028521	10/27/22	MAN01	MANZANIA NURSERY	297.40	9856	PLANTS AND PLANT CAGES FOR LOT 54
028522	10/27/22	MIS01	MISSION PAVING, INC.	500.00	4881	ASPHALT REPAIR-4463 GREENBRIER RD.
028523	10/27/22	OLI01	OLIN CORP - CHLOR ALKALI			4,028 GALS NaOCL 3,950 GALS NaOCL
			Check Total	17662.91		
028524	10/27/22	QUI03	QUINN COMPANY	1611.10	23120101	RENT MINI EXCAVATOR FOR VEGETATION MANAGEMENT
028525	10/27/22	SPE01	SPEED'S OIL TOOL SERV.INC	5055.40	68986	PULL NONHAZ WASTEWATER FOR L/S#1 REPAIR
028526	10/27/22	STE04	STERICYCLE, INC.	239.05	2565538	DOCUMENT SHREDDING SERVICE 9/27/22,10/11/22
028527	10/27/22	VAL04	VALLEY ROCK READY MIX, IN	466.02	22-24604	SLURRY-PB REPLACE-4463 GREENBRIER RD.
028528	10/27/22	WES05	WESTERN EXTERMINATOR CO.	74.85	880453	GOPHER CONTROL SERVICE 10/22
367276	10/01/22	TIE01	TIERZERO CLOUD COMMUNICAT	364.52	367276	TIERZERO CLOUD COMMUNICATIONS ACCT FEES 10/22
798161	10/13/22	PGE01	PACIFIC GAS & ELECT. INC.	31945.92	68720922	PGE CHARGES 8/17/22-9/15/22

Cash Account Total:	120332.54
Total Disbursements:	120332.54
	===========

Cash Account Total.....: .00

REPORT.: Oct 27 22 Thursday RUN...: Oct 27 22 Time: 10:12 Run By.: PATTY LECAVALIER

VANDENBERG VILLAGE CSD Cash Disbursement Detail Report - Payroll Vendor Payment(s) Check Listing for 10-22 thru 10-22 Bank Account.: 13101

Т

.24-

Check Number	Check Date	Vendor Number	Name	Net Amount	Invoice #	Description
193130	10/14/22		PUBLIC EMPLOYEES	1526.22	C21014	PERS EPMC PP#21
193131	10/14/22	PUB02	PUBLIC EMPLOYEES	1169.67	1C21014	PERS EPMC PP#21
193132	10/14/22	PUB02	PUBLIC EMPLOYEES	4497.20	2C21014	PERS EMPLR CONTRIB PP#21
193140	10/14/22	PER04	CALPERS 457 PLAN	550.00	C21014	EMPLOYER PERS 457 PP#21
193141	10/14/22	PER04	CALPERS 457 PLAN	1150.00	1C21014	EMPLOYEE PERS 457 PP#21
289980	10/28/22	PUB02	PUBLIC EMPLOYEES	1526.22	C21028	PERS TDMC PP#22
289981	10/28/22	PUB02	PUBLIC EMPLOYEES	1169.67	1C21028	PERS EPMC PP#22
289982	10/28/22	PUB02	PUBLIC EMPLOYEES	4497.20	2C21028	PERS EMPLR CONTRIB PP#22
289990	10/28/22	PER04	CALPERS 457 PLAN	550.00	C21028	EMPLOYER PERS 457 PP#22
289991	10/28/22	PER04	CALPERS 457 PLAN	1150.00	1C21028	EMPLOYEE PERS 457 PP#22
578440	10/14/22	EFT01	EFTPS	4777.63	C21014	FEDERAL WH TAXES PP#21
578441	10/14/22	EFT01	EFTPS	62.00	1C21014	FICA SOCIAL SECURITY DR10
578442	10/14/22	EFT01	EFTPS	1077.28	2C21014	FICA MEDICARE PP#21
593320	10/28/22	EFT01	EFTPS	4564.00	C21028	FEDERAL WH TAXES PP#22
593321	10/28/22	EFT01	EFTPS	1034.66	1C21028	FICA MEDICARE PP#22
826880	10/28/22	EMP01	EMPLOYMENT DEVELOP.DEPART	1933.70	C21028	STATE WH TAXES PP#22
826881	10/28/22	EMP01	EMPLOYMENT DEVELOP.DEPART	307.91	1C21028	STATE DISABILITY PP#22
872000	10/14/22	EMP01	EMPLOYMENT DEVELOP.DEPART	2026.84	C21014	STATE WH TAXES PP#21
872001	10/14/22	EMP01	EMPLOYMENT DEVELOP.DEPART	318.58	1C21014	STATE DISABILITY PP#21
			Cash Account Total:	33888.78		
			Total Disbursements	33888.78		

VANDENBERG VILLAGE COMMUNITY SERVICES DISTRICT

AGENDA MEMORANDUM

TO:	Board of Directors	ITEM: 8.A
FROM:	Joe Barget, General Manager Cynthia Allen, Administrative Services Manager Patricia LeCavalier, Finance Administrator P-	
DATE:	November 1, 2022	

SUBJECT: Annual Audit

Recommendation: Accept the Fiscal Year 2021-22 audit report prepared by Moss, Levy & Hartzheim.

Policy Implications:

- California Government Code § 61118 requires the boards of directors of community services districts to provide for regular audits of the district's accounts and records pursuant to § 26909.
- California Government Code § 26909 requires the audit to conform to generally accepted auditing standards, and the District to file the audit with the auditor-controller and the local agency formation commission within 12 months of the end of the fiscal year.

Resource Impacts: There is \$8,115 in the budget for the preparation of this audit.

Alternatives Considered: Do not accept the audit.

Discussion: Moss, Levy & Hartzheim performed the annual audit of the District's financial statements August 22-23, 2022. The Fiscal Year 2021-22 audit report states that the District has \$23 million in total net capital assets. Assets exceeded liabilities by \$29.3 million as of June 30, 2022. This is an increase of \$0.9 million from the fiscal year that ended June 30, 2021.

Compared to FYE 21, operating revenues decreased by 0.3% to \$4.63 million and operating expenses decreased by 10% to \$3.47 million.

Government Accounting Standards Board (GASB) 68 requires disclosure of the CalPERS pension valuation on the Statement of Net Position. This is discussed in depth in the Notes to basic financial statements at the end of the Basic financial statements provided by Moss, Levy & Hartzheim.

There were no material problems. Cynthia Allen and Patricia LeCavalier (finance staff) and Directors Robert Bumpass and Daniel Redmon (Finance/Budget Committee) have done an excellent job of watching over the District's finances.

Attachment: Final audit will be provided to the Directors under separate cover.

VANDENBERG VILLAGE COMMUNITY SERVICES DISTRICT

AGENDA MEMORANDUM

TO: Board of Directors

FROM: Water/Wastewater Committee Directors Brooks & Stassi

BY: Joe Barget, General Manager

DATE: November 1, 2022

SUBJECT: Capital Improvement Plan

Recommendation: Refer the attached 20-year capital improvement plan to the Finance/Budget Committee for review and consideration.

8.B

Policy Implications:

- California Government Code § 61110 requires the Board to adopt an annual (or biennial) budget before September 1 that conforms to generally accepted accounting and budgeting procedures for special districts.
- The Governmental Accounting Standards Board (GASB) is the independent, private-sector organization that establishes accounting and financial reporting standards for state and local governments that follow Generally Accepted Accounting Principles (GAAP).
- District Ordinance § 1.6.5 establishes a \$5,000 threshold for capital assets.
- A capital improvement plan is an important financial planning tool for developing annual budgets, establishing rates and charges, and maintaining or replacing utility infrastructure and other capital assets.

Resource Impacts:

• VVCSD is strictly an enterprise district with two enterprise funds: a Water Fund and a Wastewater Fund.

ITEM: 8.B

Resource Impacts (continued):

- The District does not have a general fund. It does not receive any property tax, special tax, assessment, or general fund revenue. Other than modest non-operating revenue, interest on investments, and an occasional grant, rates and charges are the only sources of revenue.
- Capital projects are funded from capital reserves. Capital reserves balances as of June 30, 2022:
 - Water Fund **\$975,000**
 - Wastewater Fund **\$6.1 million** (the Floradale Sewer Relocation Project will reduce reserves by \$2.5 million)

Fund	First 10 Years	All 20 Years
Water	\$7.4 million	\$14.8 million
Wastewater	\$3.0 million	\$35.4 million
Total	\$10.4 million	\$50.2 million

• Estimated funds required to accomplish this capital improvement plan:

Alternatives Considered: A 5-year, 10-year, or 15-year plan.

Discussion: General Manager Barget developed and presented a 20-year capital improvement plan to the Board at the October 4 meeting. It consists of three sections, or three Excel spreadsheets: *Water, Wastewater*, and *Combined*. Costs for projects listed in the Combined section are allocated 50% Water and 50% Wastewater.

The board reviewed and discussed the plan, then decided to refer it to the Water/Wastewater Committee for review and consideration.

Directors Brooks and Stassi, the Water/Wastewater Committee, met on October 19 to review the plan in more detail with General Manager Barget and Operations & Maintenance Manager Garner. Changes made to the previous version include:

- Replacing the Inserter/Folder machine in FY 28-29.
- Repairing or replacing the roof on the District Office in FY 28-29.

- Replacing the heating, ventilation, and air conditioning (HVAC) system in the District Office in FY 38-39.
- Displaying costs in \$K instead of thousand dollars to improve readability.

The committee discussed the condition of the District's pavements at length. The "Pavement Assessment Report" prepared by Pavement Engineering in April 2020, was used as a basis for the cost figures in the plan. This report identified the access road to Well Site 1 (50% Water, 50% Wastewater) and the pavement within Well Site 3 (100% Water) as the two areas in the worst condition and the most expensive to rehabilitate. None of the District's pavements are 100% Wastewater.

The capital improvement plan currently reflects a single, \$2.2 million comprehensive pavement project in FY 25-26 to rehabilitate or maintain all pavements. Three alternatives were discussed that could mitigate or delay that cost spike:

- Dividing pavement work into two or more projects and programming them in two or more fiscal years.
- Delaying the comprehensive pavement project to a later fiscal year.
- Removing the old asphalt pavement on the access road to Well Site 1 and replacing it with a (lower cost) gravel road.

The committee discussed "the most expensive asset to replace" concept and agreed on a groundwater well. The District's three wells are 35-45 years old and will eventually need to be replaced. Well 3A will be 50 years old in 2027. The capital improvement plan assumes the first well replacement in FY 27-28.

The committee supports using a 4.00% annual rate of inflation and noted that Tuckfield & Associates used the same figure in the "Water, Wastewater, and Street Sweeping Rate Study" prepared for Mission Hills Community Services District in June 2022.

Attachments:

- 1. 20-Year Capital Improvement Plan (WATER)
- 2. 20-Year Capital Improvement Plan (WASTEWATER)
- 3. 20-Year Capital Improvement Plan (COMBINED)

20-Year Capital Improvement Plan (<u>WATER</u>)

Vandenberg Village CSD

Description										Fisca	al Year									
Description	23-24	24-25	25-26	26-27	27-28	28-29	29-30	30-31	31-32	32-33	33-34	34-35	35-36	36-37	37-38	38-39	39-40	40-41	41-42	42-43
Wells					0.5200125															
1B (100 hp)	\$28K	-			-		\$89K	-	-		-	-	\$44K	-	-	-	-	_	\$143K	-
3A (150 hp)	-	-	-	-	\$83K	-	-	-	-	-	\$41K	-	-	-	-	-	\$132K	-	-	-
3B (100 hp)	-	-	\$30K	-	-	-	-	-	\$97K	-	-	-	-	-	\$47K	-	-	-	-	-
Replacement Wells		-	-	-	\$3,042K	-	-	-	_	-	-	-	\$4,163K	-	-	-	-	-	-	-
Iron & Manganese Filter																				
Inspect	- 1	-	\$6K	-	-	-	-	-	-	-	-	-	\$11K	-	-	-	-	-	-	-
Replace Media	-	-	-	\$75K	<u>_</u>	-	_		-	- *	-	-	-	\$112K	-	-	-	-	-	-
Filter Pump (25 hp)	-	-	\$10K	-	-	-	-	-	-	\$14K -	-	-	-	-	-	, - _	\$18K -	-	-	-
Booster Station 1 Pumps																				
1 (75 hp)	-	\$10K	2017 2017 - 24,913 -		_				\$14K			- -				\$18K				-
2 (75 hp)	_	\$10K	_	_	-	_	2	-	\$14K	-	_	_	· _	_	-	\$18K	-	-	-	-
3 (100 hp)	-	\$10K	-	-	-		-	-	\$14K		-	-	-	_ `	-	\$18K	-	-	-	-
Booster Stations 4 & 5																				
Booster Station 4 (25 hp)	- -	- 	-	- -	_	\$7K		-	-	-	-	-	\$9K	-	-	-	-	-	-	-
Booster Station 5 (25 hp)	\$6K	-	-	-	-	-	-	\$8K		-	-	-	-	\$10K	· - ·	-	-	-	-	-
Water Tanks																				
Inspections	-	\$16K	-	-	\$18K	-	-	\$20K	-	-	\$23K	-	-	\$26K	-	-	\$29K	-	-	-
Tank 1 (300,000 gal)	-	-	-	-	-	-	-	-	-	-	-	-	-	-	-	-	-	-	-	-
Tank 3 (500,000 gal)	-	-	-	-	-	-	-	-			-	-	-	-	-		-	-	-	-
Tank 5A (1,000,000 gal)	-	-	-	-	- ,	-	\$183K	-	-	-	-	-	-	-	, -	-,	-	-	-	-
Tank 5B (1,000,000 gal)	-	\$150K	-	-	-	-	-	-	-	-	-	-	-		-	-	-	-	-	-
Other																				
Valve Truck	-	-	-	-	-	-	-	-	-	-	\$455K	-	-	-	-	-	-	-	-	-
Generator	-	- ^	-	-	-	\$200K	÷	-	-	-		-	-	-	-	-	-	-	-	-
Water Meters (2,600 total)	-	-	-	-	-	-	-	-	-	\$750K	-	-	-	-	-	-	-	-	-	-
Hydrants (201 total)	· -	\$125K	-	-	\$141K	-	-	\$159K	-	-	\$178K	-	-	\$201K	-	-	\$226K			
Valves (518 total)	-	-	\$125K	-	- "	\$141K	-	-	\$159K	-	-	\$178K	-	-	\$201K	- 1	-	\$226K	\$235K	\$244
Air/Vac Valves (23 total)	-	-	·	-	-	-	-	-	-	- 1	-	-	\$25K	-	-	-	-	-	-	-
Lab Equipment	\$25K	-	-	-	-	-	-	-	-	-	\$38K	-	-	-	-	-	-	-	-	-
Pavement (Site 3)	-	-	\$200K	-	-	-	-	-	-	-	-	-	-	-	-	-	-	-	-	-
Pavement (Site 5)	-		\$60K	-	-	-	. –	-	-	-	-	-	-	-	-	-	-	-	-	-
Combined (50%)	-	\$25K	\$981K		\$111K	\$56K	\$31K	\$7K	\$131K	\$27K	\$77K	\$37K	\$47K	\$40K	-	\$72K	\$36K	\$10K		\$511
Total	\$59K	\$346K	\$1,412K	\$75K	\$3,395K	\$404K	\$303K	\$194K	\$429K	\$791K	\$812K	\$215K	\$4,299K	\$389K	\$248K	\$126K	\$441K	\$236K	\$378K	\$295

Inflation: 4.00%

20-Year Capital Improvement Plan (<u>WASTEWATER</u>)

-Vandenberg Village CSD

Description	Fiscal Year																			
	23-24	24-25	25-26	26-27	27-28	28-29	29-30	30-31	31-32	32-33	33-34	34-35	35-36	36-37	37-38	38-39	39-40	40-41	41-42	42-43
LRWRP	\$183K	\$71K	\$71K	\$17K	\$17K	\$64K	\$66K	\$69K	\$72K	\$75K	\$77K	\$81K	\$84K	\$87K	\$91K	\$94K	\$98K	\$102K	\$106K	\$30,000K
Interceptor	-	-	-	-	-	-	-		- 11	-	-	-	-	-	-		-	-	-	-
Lift Stations																				
1	-	-	-	-	-	_	-	-	-	-	\$139K	-	-	-	-	-	-	-	-	-
2	-	-	-	-	-	-	-	-	-	-	-	-	-	\$112K	_	-	-	_	-	-
3	-	-	-	-	-	-	-	-	\$112K	-	-	-	-	-	-	-	-		-	-
4	-	-	-	-	-	-	-	-	\$112K	-	-	-	-	-	-	-	-	-	-	-
Manholes (546 total)	-	-	-	\$50K	-	- -	-	<u>-</u> •	\$61K	-	-	-	-	\$75K	=	-	-	-	-	<u></u>
Sewer Mains (31 miles)	landa d <u>i</u> taki	-	-	\$200K	-	- 10 C	1999 - 1999 - 1999 - 1999 - 1999 - 1999 - 1999 - 1999 - 1999 - 1999 - 1999 - 1999 - 1999 - 1999 - 1999 - 1999 -		\$244K	-	- 11.	-	-	\$297K	-	- 100		-	<u>-</u>	
	-	-	-	-	-	_		-	-	· . –	-	-	-	-	-	-	-	-	-	-
Other	-	-	-	-	-	-	-	-	-	-	-	-	-	-	-	-	-	-	-	-
Sewer Jetter	-	-	•)	-	-	_	-	-	-	-	-	\$114K	_	-	-	_				
Camera Van	-	-	-	-	-	-	-	-	-	-	-	-	-	-	-	-	-	\$504K	-	_
Generator LS #1	-	-	-	-	-	\$60K	-	-	-	-	-	-	-	-	-	-	-	-	· -	-
Generator Portable		-		-	·	\$42K	-	-	-	-	-		-	-	-		-	-	-	-
Combined (50%)	-	\$25K	\$981K		\$111K	\$56K	\$31K	\$7K	\$131K	\$27K	\$77K	\$37K	\$47K	\$40K	-	\$72K	\$36K	\$10K	1999 - J 1999 - J	\$51K
Total	\$183K	\$96K	\$1,052K	\$267K	\$128K	\$222K	\$97K	\$76K	\$732K	\$102K	\$293K	\$232K	\$131K	\$611K	\$91K	\$166K	\$134K	\$616K	\$106K	\$30,051K

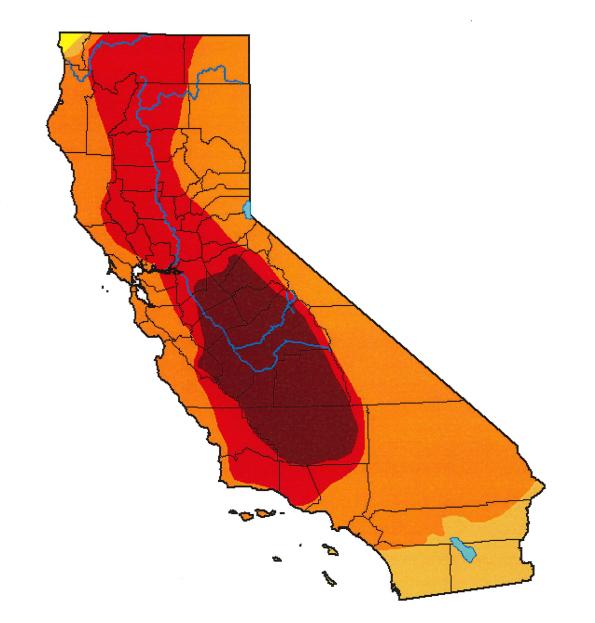
20-Year Capital Improvement Plan (COMBINED) Vandenberg Village CSD

Description	Fiscal Year																			
	23-24	24-25	25-26	26-27	27-28	28-29	29-30	30-31	31-32	32-33	33-34	34-35	35-36	36-37	37-38	38-39	39-40	40-41	41-42	42-43
/ehicles																				
Pickup Trucks F150 (3)		\$50K		- - -	- - -	\$59K	\$61K		\$66K	- - -		-	\$77K	\$80K	-	\$87K	-	-	_	\$101
Pickup Truck F250	-	-	-	-	\$55K	-	-	-	-	·	-	\$73K	-	-	-	· -	-	-	-	-
Dump Truck F-650	-	-	-	-	-	-	-	-	-	-	\$153K	-	-	-	-	-	-	-	. –	-
Backhoe	-	-	-	-	\$166K	-	-	-	-		-	-	-	-	-	-	-	-	-	-
Utility Task Vehicle	-	-	-	-	-	-	-	-	\$28K	-	-	-	-	-	, - ¹	· -	-	-	-	-
Sedan	-	-	\$41K	-	-	-	-	-	-	\$54K	-	-	-	-	-	-	\$71K	-	-	-
Equipment																				
SCADA System	-	-	-		-	-	-		\$168K			-	-	-	-	-	-	-	-	-
Copy Machine	× -	-	\$11K	- "	-	-	-	\$14K	-	-	-	-	\$17K	-	-	-	-	\$20K	-	-
Inserter/Folder	-	-	-	-	-	\$21K	-	-	-	-	-		· _	-	-	-	-	-	-	-
District Office						÷.														
HVAC System	-	-	-	-	-	-	-	-	-	-	-	-	-	-		\$57K	-	-	-	-
Roof	-	-	-	-		\$32K	-	_ 1	-	-	-	-	-	- ,	-	-	-	-	-	-
Pavement																				
Site 1 & Access Road	-	-	\$1,800K		-	•				-1	-	-	-	-	-	-	-	-	-	-
District Office Parking Lot			\$110K																	

U.S. Drought Monitor California



Drought Conditions (Percent Area)



	None	D0-D4	D1-D4	D2-D4	D3-D4	D4
Current	0.00	100.00	99.77	<mark>91.8</mark> 3	43.06	16.57
Last Week 10-18-2022	0.00	100.00	99.77	91.83	40.91	16.57
3 Month s Ago 07-26-2022	0.00	100.00	99.78	97.47	59.81	12.74
Start of Calendar Year 01-04-2022	0.00	100.00	99.30	67.62	16.60	0.84
Start of Water Year 09-27-2022	0.00	100.00	99.76	94.01	40.91	16.57
One Year Ago 10-26-2021	0.00	100.00	100.00	93.81	83.33	38.74

Intensity:

None





D1 Moderate Drought

D3 Extreme Drought

D4 Exceptional Drought

The Drought Monitor focuses on broad-scale conditions. Local conditions may vary. For more information on the Drought Monitor, go to https://droughtmonitor.unl.edu/About.aspx

Author:

Adam Hartman NOAA/NWS/NCEP/CPC



droughtmonitor.unl.edu

ώ -

VANDENBERG VILLAGE COMMUNITY SERVICES DISTRICT

3745 Constellation Road • Vandenberg Village • Lompoc, CA 93436 Telephone: (805) 733-2475 • Fax: (805) 733-2109



"Pride in Community Service

October 21, 2022

California Department of Water Resources Sustainable Groundwater Management Grant Program Attention: Kelley List PO Box 942836 Sacramento, CA 94236-0001

Subject: Santa Ynez River Valley Groundwater Basin SGMA Implementation Funding | Prop 68, Round 2

Dear Ms. List:

Vandenberg Village Community Services District is one of the five public agency members of the Western Management Area (WMA) Groundwater Sustainability Agency (GSA), Santa Ynez River Valley Groundwater Basin. I was on the ground floor for the formation of the WMA GSA Committee and have served as its only chair June 2018. I write this letter in support of the Santa Ynez Basin's application for SGMA Implementation Funding under Prop 68, Round 2.

The Santa Ynez River Water Conservation District is submitting a proposal under the Sustainable Groundwater Management Grant Program to fund Groundwater Sustainability Plans (GSPs) for the Eastern, Central, and Western Management Areas of the basin.

Projects and management actions outlined in our GSPs will achieve sustainability goals. Grant funds will be used for the following: SGMA compliance, water conservation, groundwater monitoring, metering, stream gauges, and water recycling.

Please contact me at <u>cbrooks@vvcsd.org</u>, (805) 588-1635, or General Manager Joe Barget at <u>jbarget@vvcsd.org</u>, (805) 733-2475, for questions or additional information.

Sincerely,

Christophen Brooks

Christopher Brooks President, Board of Directors

c: Bill Buelow, Groundwater Program Manager, Santa Ynez River Water Conservation District